

Moldova

Roadmap for lignocellulosic biomass and relevant policies for a bio-based economy in 2030

Calliope Panoutsou, Asha Singh, Aurel Lozan

c.panoutsou@imperial.ac.uk; protectingnature@gmail.com







What types of lignocellulosic biomass are included in the analysis?

Lignocellulosic biomass in this analysis includes:

- Forest biomass from primary forestry productions (fellings), primary field residues and secondary forest industry residues;
- Agricultural biomass from primary field activities;
- Biowastes and post consumer wood;
- Dedicated perennial crops.

Context

The roadmap provides scientific evidence for policy, industry and regional stakeholders for the following issues:

- domestic, sustainable lignocellulosic biomass feedstock potentials at national/regional/local levels;
- resource and energy efficient value chains which are expected to be implemented at scale by 2030;
- Sustainability Risks;
- Key indicators per value chain;
- Policies that can facilitate uptake of indigenous lignocellulosic biomass;
- Recommended roadmap actions based on current good practices.

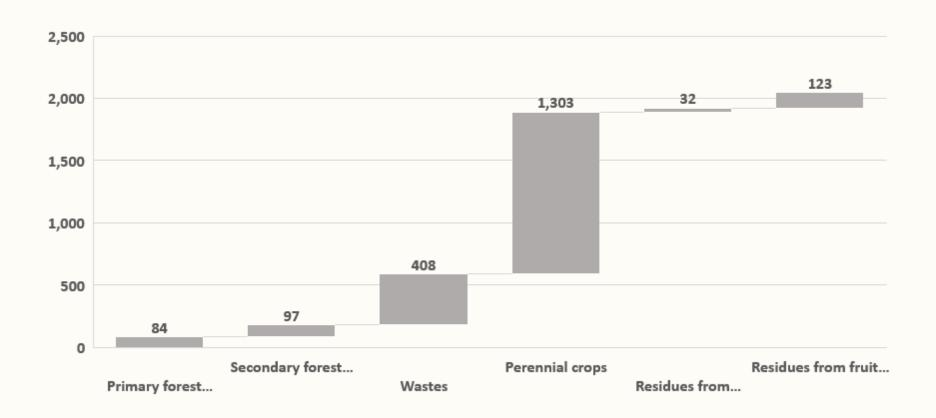
Key questions, addressed by S2Biom

- Where is biomass found?
- What is estimated sustainable potential by 2030?
- What are the sustainable potentials by biomass type and where can they be found?
- How do feedstocks perform in terms of sustainability risks?
- Which value chains have high resource and energy efficiency?
- What is the national policy landscape?
- What future policy interventions can be considered based on good practice?

What is the availability per biomass type?

- Sustainable potential from residues, dedicated perennial crops, biowastes and post consumer wood totals 2m dry tonnes / year.
- Primary forestry production accounts for an additional 0.5m dry tonnes / year.
- The following slide presents a graph of potential available lignocellulosic biomass by source, excluding primary forestry production.

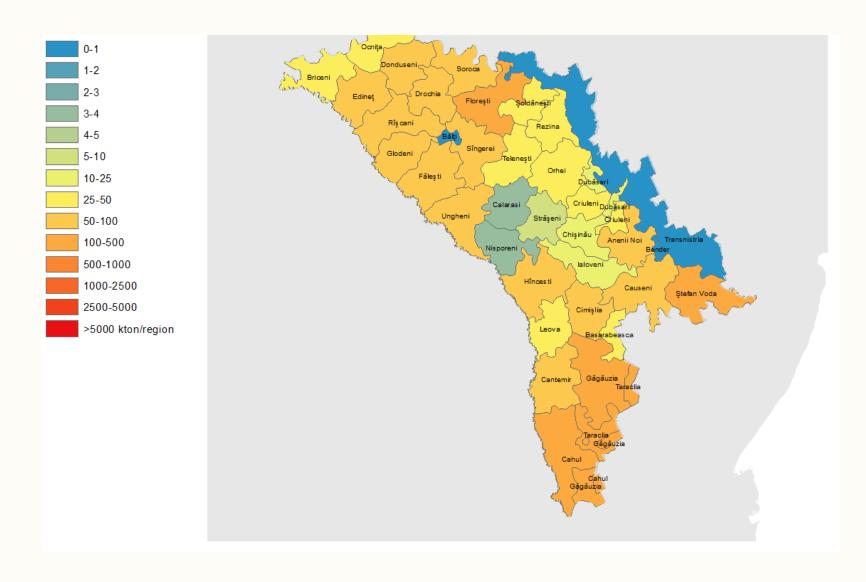
Lignocellulosic biomass availability by source by 2030 ('000 dry tonnes)



What are the sustainable potentials by biomass type and where can they be found?

 The following slides present maps of estimated sustainable potential lignocellulosic biomass by region (excluding primary forest production)

Biomass potentials in Moldovan regions



 Annual sustainable potential up to 2m tonnes (excluding primary forest production)

How do feedstocks perform in terms of sustainability risks?

Feedstock		Sustainability risks (high- red; moderate- yellow; low- green)				
		Land use (iLUC risk)	Biodiversity	Soil & Carbon stock	Water	
	Stemwood from thinnings &					
Primary forestry productio	n final fellings	1				
	Stem and crown biomass from		Loss of dead wood and stumps may	Increased risk of soil erosion;		
Primary forestry productio	nearly thinnings	1	negatively influence species diversity	risk to loose soil organic carbon;		
	Logging residues from final		and soil fauna. Contrary to this, leaving	risk to loose nutrients and risk of	f	
Primary forestry residues	fellings	1	them all on the ground may result in	reduced soil fertility and soil	No effect on the quantity; If no removal lea	
			increased fertilisation (N and wood ash)	structure when overharvesting	to increased fertilisation the leaching on N t	
Primary forestry residues	Stumps from final fellings	None	and negative impacts on vegetation	forest residues	water may increase.	
Secondary residues from						
wood industries	Saw mill residues	1		There are debates that using the		
				wood in panel boards, creates a		
Secondary residues from	Other wood processing			carbon stock in comparison to		
wood industries	industry residues	None	None	combustion of the wood	None	
				Moderate risk to loose soil		
Agricultural residues	Straw/stubbles			organic carbon when		
Agriculturar residues	Straw/stubbles	†		overharvesting crop residues;		
			Biodiversity loss when harvesting too	risk to loose nutrients when		
	Woody prunning & orchards		many crop residues. This may also have	overharvesting		
Agricultural residues	residues	None	adverse effect on soil biodiversity	overnarvesting	None	
Secondary residues of	By-products and residues from					
industry utilising	food and fruit processing					
agricultural products	industry	None	None	None	None	
				Positive in regions		
				where it avoids		
				landfill; Digested		
				organic waste is a		
			Positive in regions	source of soil		
Biodegradable municipal			where it avoids	improving	Lower risk of water pollution in regions	
waste	Biodegradable waste	None	landfill	material.	where it avoids landfill	
	Hazardous post consumer					
Post consumer wood	wood		Positive in regions	Positive in regions		
	Non hazardous post consumer		where it avoids	where it avoids	Lower risk of water pollution in regions	
Post consumer wood	wood	None	landfill	landfill	where it avoids landfill	
				Potential use of		
			Can provide winter shelter;	marginal lands,	In arid circumstances ground water	
			birds nesting inside plants;	which can increase soil	abstraction and depletion possible	
		Higher land productivity	may, however, destroy sensitive	quality and soil carbon stock;	because of deep roots; Some use of fertilise	
		when marginal lands	habitats (e.g. Steppic habitats,	Can damage soil	/ pesticides which can	
		used; in case of agricultural	High Nature Value farmland,	structure (e.g. Harvesting, root	be leached to ground water and pollute	
Daniel de la	Miscanthus, switchgrass, giant		biodiversity rich grasslands) when	removal after 20	habitats, but effect is	
Perennial lignocellulosic						

How do feedstocks perform in terms of sustainability risks?

Feedstock		Sustainability risks (high- red; moderate- yellow; low- green)					
		Land use (iLUC risk)	Biodiversity	Soil & Carbon stock	Water		
	Stemwood from						
Primary forestry	thinnings & final						
production	fellings						
	Stem and crown						
Primary forestry	biomass from early						
production	thinnings						
Primary forestry	Logging residues						
residues	from final fellings						
Primary forestry	Stumps from final						
residues	fellings						
Secondary residues							
from wood industries	Saw mill residues						
	Other wood						
Secondary residues	processing industry						
from wood industries	residues						
Agricultural residues	Straw/stubbles						
	Woody prunning &						
Agricultural residues	orchards residues						
	By-products and						
Secondary residues	residues from food						
of industry utilising	and fruit processing						
agricultural products	industry						
Biodegradable							
municipal waste	Biodegradable waste						
	Hazardous post						
Post consumer wood	consumer wood						
	Non hazardous post						
Post consumer wood	consumer wood						
	Miscanthus,						
Perennial	switchgrass, giant						
lignocellulosic crops	reed, willow, poplar						

Which value chains have high resource and energy efficiency?

- The following show value chains with relatively high efficiency in the following aspects:
 - Energy efficiency
 - Greenhouse gas emissions
 - Air quality
 - Technological maturity

Value chains: forest and agriculture

	Energy efficiency	Greenhouse gases	Air quality	Technological maturity			
	Combustion at small scale including households						
Strength	High conversion efficiency with modern technology	Low fossil input in the value chain	-	Fully commercial, long experience			
Weakness	Older stoves have low conversion efficiency. Heat not always efficiently used.	-	High emissions from older wood stoves.	-			
	Combustion at small-medium so	cale including buildings					
Strength	High conversion efficiency	Low fossil input in the chain	-	Fully commercial, long experience			
Weakness	-	-	Emissions better than smaller scale but higher than natural gas.	-			
	Combustion at medium scale, heat led						
Strength	High conversion efficiency	Low input of fossil fuels; high GHG savings especially for Combined Heat and Power	Better control options for emissions	Fully commercial			
Weakness	-	-	Higher emissions than natural gas combustion.	-			
	Biochemical - lignocell. hydrolys	sis and fermentation					
Strength	-	High GHG savings in case of process integration and limited fossil input.	Ethanol has low emissions as transport fuel.	-			
Weakness	Around 50% conversion efficiency	-	-	Pre-commercial phase			

Value chains: wastes

	Energy efficiency	Greenhouse gases	Air quality	Technological maturity			
	Waste incineration and energy recovery						
Strength	Adding energy recovery to waste management improves its pathway; high efficiency if CHP	High GHG benefit, particularly compared to landfill (avoided methane emissions); energy recovery substitutes fossil fuels	If landfill is avoided, lower air emissions.	Fully commercial			
Weakness	Relatively low net energy output; auxiliary fuel may be required due to low calorific value of fuel		Issues in terms of emissions of waste incineration. Emission control is circa one third of project cost.	-			
	Combustion at medium scale, heat driven)						
Strength	>85% conversion efficiency in case of heat only; 65-85% efficiency for CHP installations.	Low input of fossil fuels; especially in case of CHP GHG savings can be high	Better control options for PM emissions compared to small scale installations.	Fully commercial			
Weakness	-	_	Still higher PM emissions than natural gas combustion.	-			
	Gasification & CHP at medium scale - heat driven						
Strength	Up to 80% conversion efficiency, depending on heat only or CHP installations.	Low/no input of fossil fuels; especially in case of CHP GHG savings can be high	Low emissions of gas engine or turbine	(Early) commercial			

Key indicators per value chain

				Non-renewable energy requirement (GJ non-renewable inputs/GJ outputs)	(€ outputs- € inputs (excl.biomass), per dry tonne of biomass input at plant gate)	GHG reduction, compared to reference	Levelised life cycle cost, based on CAPEX and OPEX (incl. feedstock cost), expressed in relation to the output of energy carriers (€/GJ energy carriers)	Jobs in FTE along
	HOUSENOIDS	Residential wood chips boilers - small scale (10-25 kW)	1.39 GJ/GJ	0.044 GJ/GJ	188 €/ton d.m.			3 FTE/ MWth
50	Services	Wood chip boilers-large size (50 kW)	1.24 GJ/GJ	·	211 €/ton d.m.			3.5 FTE/ MWth
omas	Industry	CHP using solid biomass > 15MW	2.79 GJ/GJ	0.088 GJ/GJ	198 €/ton d.m.	93%	30 €/GJ	3.8 FTE/ MWth
Forest biomass		CHP using solid biomass 0.5 - 15 MW	1.31 GJ/GJ		280 €/ton d.m.			3.5 FTE/ MWth
		Straw and agricultural residues for small scale local heating plants	1.39 GJ/GJ	0.089 GJ/GJ	170 €/ton d.m.	88%	. 18 €/MJ	3 FTE/ MWth
Agricultural biomass	Inductry	Straw and agricultural residues for CHP > 10 MW	1.31 GJ/GJ	0.084 GJ/GJ	l 2 53 €/ton d.m.	92%	20 €/GJ	3.8 FTE/ MWth
ultura	Utility	Direct co-firing coal process	1.21 GJ/GJ	0.030 GJ/GJ	253 €/ton d.m.	96%	20 €/GJ	3.5 FTE/ MWth
Agric	Bioethanol 2 nd	Cellulose-EtOH	2.44 GJ/GJ		144 €/ton d.m.			3.5 FTE/ MWth
es	Inductry/ Litility	anaerobic digestion & medium scale CHP	2.00 GJ/GJ	0.007 GJ/GJ	197 €/ton d.m.	88%	28 €/GJ	2 FTE/ MWth
Biowastes	IIranchort	anaerobic digestion + upgrading to methane	1.56 GJ/GJ	0.071 GJ/GJ	122 €/ton d.m.	81%	14 €/GJ	2.5 FTE/ MWth

What is the national policy landscape?

- The following slides provide diagrams to illustrate how existing policies / measures support one or more of the following:
 - Biomass supply
 - Logistics
 - Conversion
 - Distribution
 - Fnd use
- Policies / measures are categorised as: (1) Regulation, (2)
 Financing and (3) Information

^{*} Policy mapping and respective recommendations are the result of intensive review but as the field is dynamic the authors appreciate there may be missing elements.

Current policy: forest

Biomass Supply

Logistics

FPN: Forest strategy

Conversion

Distribution

End Use

Green for growth fund

Moldovan Residential Energy Efficiency Financing Facility

Moldovan Sustainable Energy Financing Facility

National Renewable Energy Action Plan

National Energy Efficiency Action Plan

ESM 2020

Regulations Financing

Information

Current policy: agriculture & dedicated crops

Biomass Supply

Logistics

Conversion

Distribution

End Use

Green for growth fund

Moldovan Residential Energy Efficiency Financing Facility

Moldovan Sustainable Energy Financing Facility

National Renewable Energy Action Plan

National Energy Efficiency Action Plan

ESM 2020

Regulations Financing Information

Current policy: wastes

Biomass Supply

Logistics

Conversion

Distribution

End Use

Green for growth fund

Moldovan Residential Energy Efficiency Financing Facility

Moldovan Sustainable Energy Financing Facility

National Renewable Energy Action Plan

National Energy Efficiency Action Plan

ESM 2020

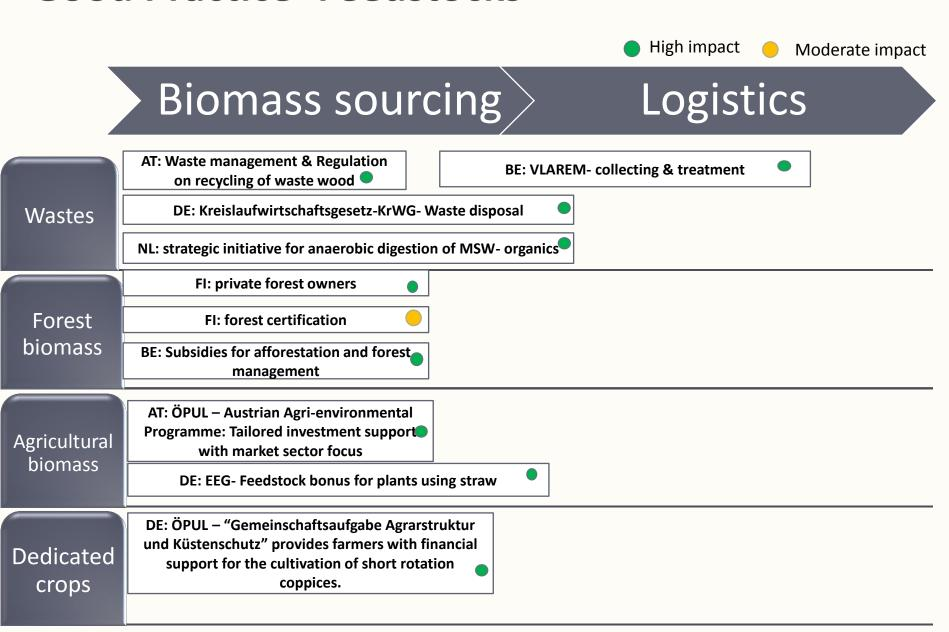
Regulations Financing Information

What improvements can be made based on good practice?

- The following slides illustrate selected policies from Member States that have had significant positive impact in promoting the use of lignocellulosic biomass
- Based on this Good Practice, recommended new policies are shown (shaded boxes) to complement existing policies

^{*} Policy mapping and respective recommendations are the result of intensive review but as the field is dynamic the authors appreciate there may be missing elements.

Good Practice- Feedstocks



Good Practice- End use sectors High impact Moderate impact Distribution **End Use** Conversion UK: Renewable Heat Initiatives (RHI) AT: Climate and Energy Fund-Subsidy scheme wood heating. NL: Energy Investment Allowance (EIA), tax reductions for boilers Heat ES: BIOMCASA I & II, funding for efficient use of biomass DE: repayment bonus from market program (MAP) and soft loans with low interest rates public sector bank KfW AT: Green Electricity Act & CHP Act: refines scales of applications and target specific sectors and biomass resource types and end uses. DE: Renewable Energy Sources Act 2014 - Act (EEG 2014); Market premium (in EEG § 35); Flexibility premium for CHP existing installations (EEG, § 54) UK:Renewables Obligation (RO) scheme, based on green certificates favouring certain technologies DE: Federal Immission Control Act (BImSchG) DE: Energy Tax Act (EnergieStG): It UK: Renewable Transport Fuel Obligation (RTFO) accounts for transport biofuels and certification system **Transport** FI: Act of Excise Duty on Liquid Fuels, a taxation system, in which each component biofuels of a liquid fuel is taxed separately, based on its energy content and carbon dioxide emission, meaning reduced taxation for biofuels **DE: National Bioeconomy Strategy**

Biobased products

DE: National Bioeconomy Strategy

SE: Swedish Research and Innovation Strategy for a Bio-based Economy

Recommended new policy*: forest

Biomass Supply

Logistics

FPN: Forest strategy

Forest Act: Elaborate on restrictions related to sustainability (e.g. concerning de-/ re-/afforestation).

Regulation on recycling of waste wood

Forest Certification

Conversion

Distribution

End Use

Green for growth fund

Moldovan Residential Energy Efficiency Financing Facility

Moldovan Sustainable Energy Financing Facility

National Renewable Energy Action Plan

National Energy Efficiency Action Plan

ESM 2020

Combined Heat and Power Act

Decree on feed-in tariffs: introduce premiums for specific diameters cuttings; thinnings, etc.

Fixed premiums

Regulations

Financing

Information

*Shaded boxes show recommended new measures

Climate &
Energy Fund:
Subsidy
scheme wood
heating

Recommended new policy: agriculture & dedicated crops

Biomass Supply

Logistics

Conversion

Distribution

End Use

Green for growth fund

Moldovan Residential Energy Efficiency Financing Facility

Moldovan Sustainable Energy Financing Facility

National Renewable Energy Action Plan

National Energy Efficiency Action Plan

ESM 2020

Standards for agricultural biomass

Combined Heat and Power Act

Decree on feed-in tariffs: introduce premiums for agricultural residues and dedicated crops

Fixed premiums

Climate &
Energy Fund:
Subsidy scheme
heating with
agricultural
residues, pellets
from crops

Regulation on agricultural raw materials for biofuels and bioliquids

Regulations

Financing

Information

Recommended new policy: wastes

Distribution **Biomass Supply** Logistics Conversion **End Use** Green for growth fund Moldovan Residential Energy Efficiency Financing Facility Moldovan Sustainable Energy Financing Facility National Renewable Energy Action Plan National Energy Efficiency Action Plan **ESM 2020 Waste Management Strategy Combined Heat and Power Act** Standards for biowastes Decree on feed-in tariffs: introduce premiums for biowastes **Fixed premiums Biomethane** Regulations Information **Financing** injection

Conclusions

- Moldova national lignocellulosic biomass potential is around 2m dry tonnes / year (excluding primary forest harvest).
- The existing policy framework forms a foundation for future support measures to be introduced.
- The study has recommended a number of new targeted laws, regulations, standards and finance mechanisms to help Moldova realise its potential for a bio based economy by 2030.

Further reading

- www.s2biom.eu
- Deliverable 1.8: A spatial data base on sustainable biomass cost-supply of lignocellulosic biomass in Europe methods & data sources. From: Dees, M., B. Elbersen, J. Fitzgerald,, M. Vis, P. Anttila, N. Forsell, J. Ramirez-Almeyda, D. García Galindo, B. Glavonjic, I. Staritsky, H. Verkerk, R. Prinz, A. Monti, S.Leduc, M. Höhl, P. Datta, R. Schrijver, M. Lindner, J. Lesschen, K. Diepen & J. Laitila (2016): http://www.s2biom.eu/en/publications-reports/s2biom.html
- www.biomass-tools.eu click in main menu on 'Biomass chain data' ---> 'Biomass characteristics'
- www.biomass-tools.eu click in main menu on 'Data downloads'



Project coordinator



Project partners

Scientific coordinator

Imperial College London





























































Maps: DLO Altera, 2016





